J.D. POWER MARKET INSIGHTS



MARINE Q1 2024

J.D. POWER

MARKET INSIGHTS

MARINE Q1 2024

MARINE MARKET INDUSTRY OVERVIEW

The Marine market is performing relatively well in early 2024, with upward movement in our values undoing most of the depreciation in the second half of 2023.

Looking at individual segments, the most recent 10 model years of used outboard boat values brought 8.1% more money in the March-April period than January-February, and 6.3% less than the first four months of 2023. Stern drives brought 8.2% more in the March-April period than January-February, and 14.7% less than the first four months of 2023. Inboards brought 2.6% more in the March-April period than January-February, and 17.8% less than the first four months of 2023. Personal watercraft brought 10.5% more in the March-April period than January-February, and 17.7% less than the first four months of 2023

The 2024 market opened up on relatively solid footing, with traditional seasonality returning. We are probably at peak interest rates, so the remaining headwinds are negative equity and supply of new boats/watercraft in selected segments. With these factors in mind, early 2024 has unfolded somewhat more positively than we had predicted.

MARINE VALUES

AVERAGE RETAIL VALUE BY CATEGORY - LAST 10 MODEL YEARS
OUTBOARD BOATS



STERN DRIVE BOATS



MARINE VALUES

AVERAGE RETAIL VALUE BY CATEGORY – LAST 10 MODEL YEARS INBOARD BOATS

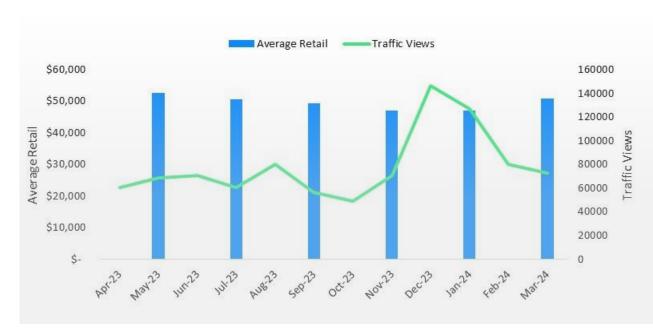


PERSONAL WATERCRAFT



MARINE VALUES VS. TRAFFIC

AVERAGE RETAIL VALUE AND TRAFFIC VIEWS BY CATEGORY
OUTBOARD BOATS



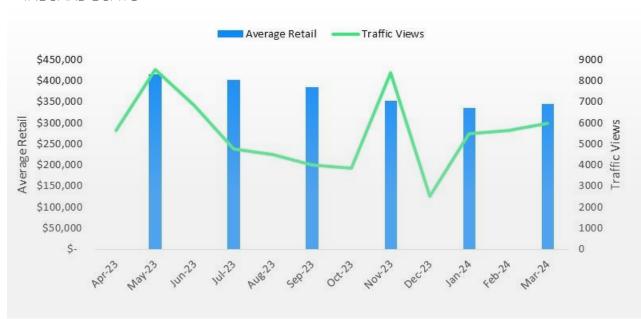
STERN DRIVE BOATS



MARINE VALUES VS. TRAFFIC

AVERAGE RETAIL VALUE AND TRAFFIC VIEWS BY CATEGORY

INBOARD BOATS

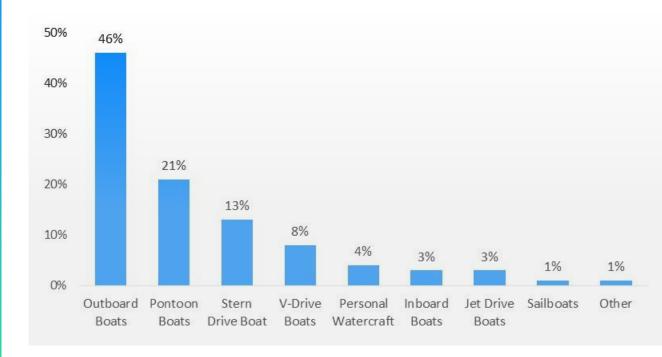


PERSONAL WATERCRAFT



MARINE CATEGORIES

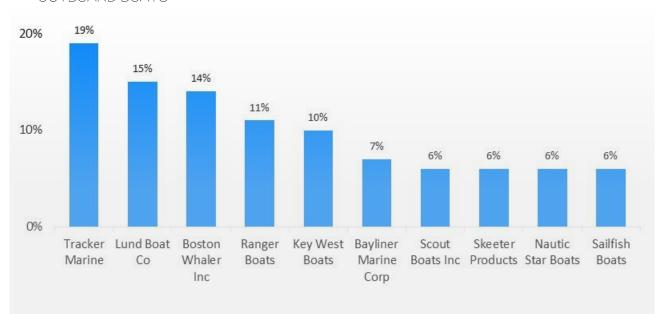
VIEWS IN 2024 Q1



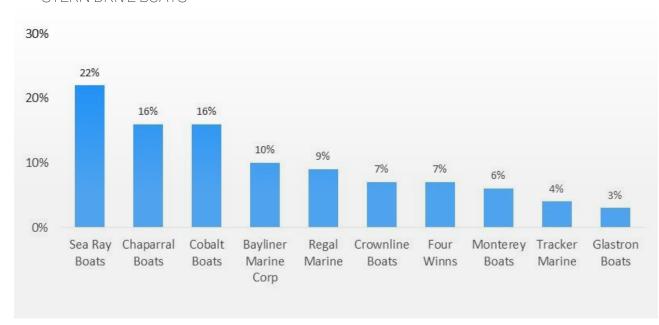
POWER BOAT BRANDS

TOP RESEARCHED BRANDS IN 2024 Q1

OUTBOARD BOATS



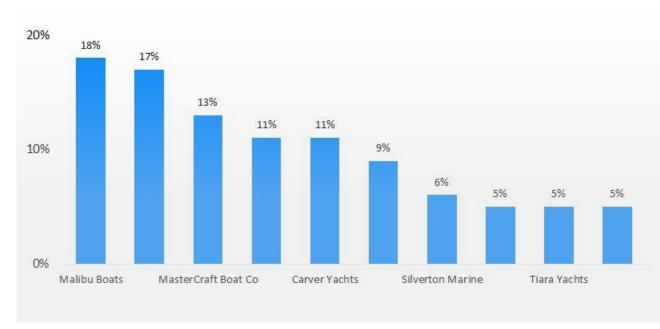
STERN DRIVE BOATS



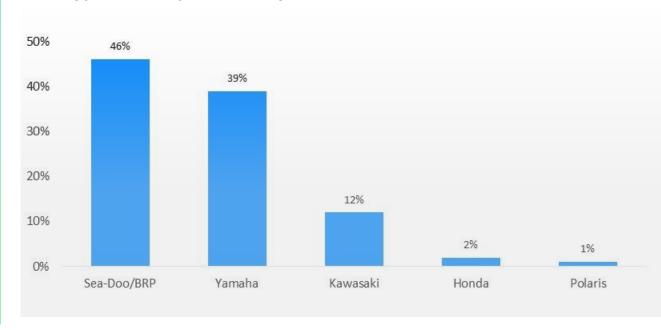
MARINE BRANDS

TOP RESEARCHED BRANDS IN 2024 Q1

INBOARD BOATS



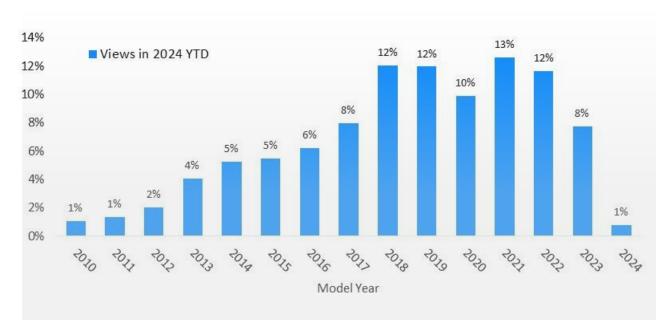
PERSONAL WATERCRAFT BRANDS



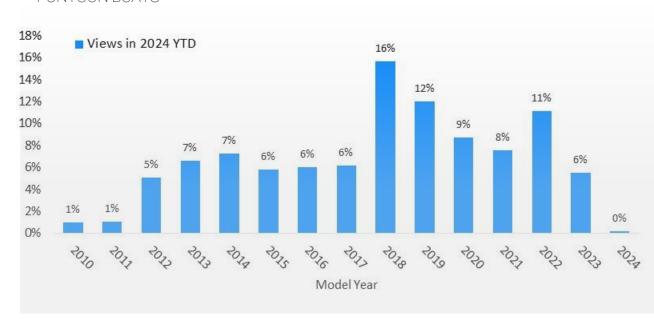
MODEL YEARS

TOP RESEARCHED MODEL YEARS BY CATEGORY

OUTBOARD BOATS

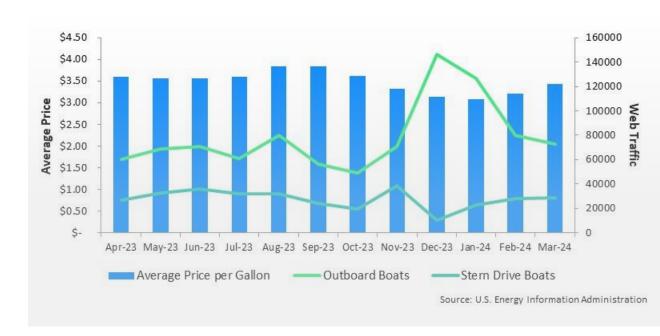


PONTOON BOATS



FUEL PRICE DATA

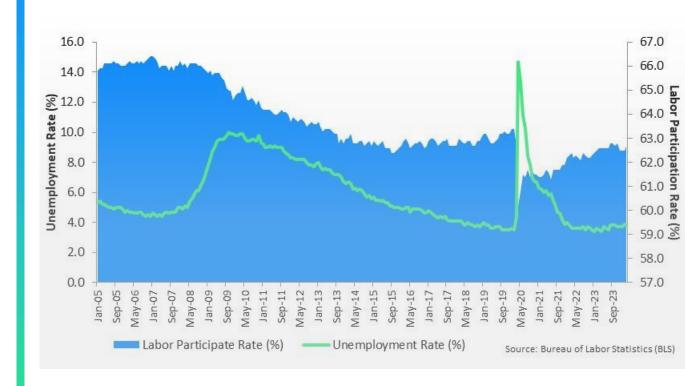
REGULAR GRADE GASOLINE PRICES VS. COMMERCIAL TRAFFIC BY CATEGORY





ECONOMIC DATA

UNEMPLOYMENT & LABOR PARTICIPATION RATE (SEASONALLY ADJUSTED)



J.D. POWER

MARKET INSIGHTS

MARINE Q1 2024

DISCLAIMER

J.D. Power makes no representations about future performance or results based on the data and the contents available in this report ("Market Insights"). Market Insights is provided for informational purposes only and is provided AS IS without warranty or guarantee of any kind. By accessing Market Insights via email or the NADAguides.com website, you agree not to reprint, reproduce, or distribute Market Insights without the express written permission of J.D. Power

J.D. POWER SPECIALTY VEHICLES

J.D. Power is the largest publisher of the most market-reflective vehicle pricing and information available for new and used cars, classic cars, motorcycles, boats, RVs and manufactured homes, offers in-depth shopping and research tools including a broad range of data, products and service and informational articles as well as tips and advice. J.D. Power also produces electronic products, mobile applications, raw data, web services, web-syndicated products and print guidebooks.